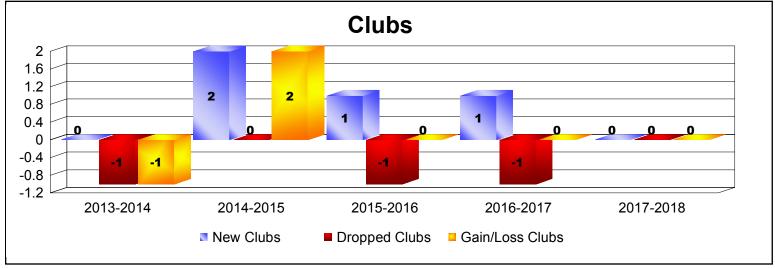
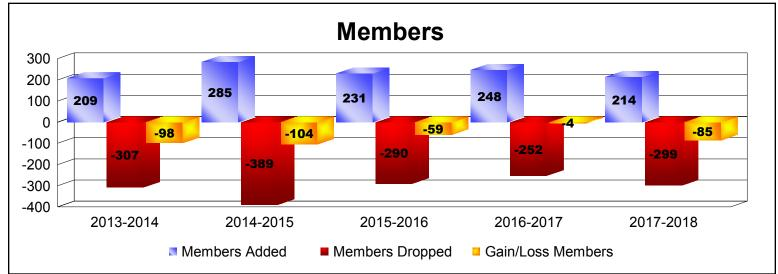
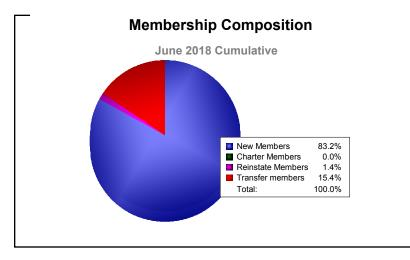
District 108 LA

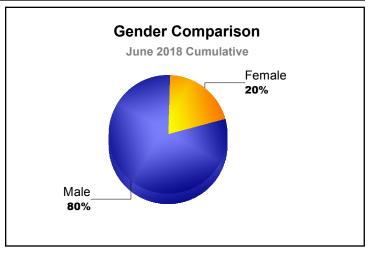
As of June 2018 Cumulative

Year	New Clubs	Dropped Clubs	Gain/ Loss Clubs	New Members	Charter Members	Reinstate Members	Transfer Members	Total Member Added	Total Members Dropped	Gain/ Loss Members
2013-2014	0	-1	-1	190	0	9	10	209	-307	-98
2014-2015	2	0	2	196	43	12	34	285	-389	-104
2015-2016	1	-1	0	177	23	6	25	231	-290	-59
2016-2017	1	-1	0	203	21	8	16	248	-252	-4
2017-2018	0	0	0	178	0	3	33	214	-299	-85
Average	1	-1	0	189	17	8	24	237	-307	-70









MBR0065 Page 1 of 1 8/27/2018 9:22:31AM